

Riverside

Bedroom Assembly Instructions

Cora

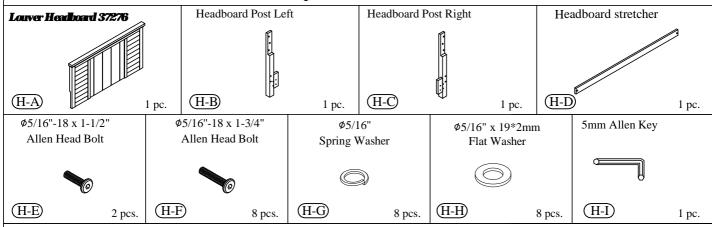
Made in Viet Nam
Queen Louver Bed

email: <u>info@riverside-furniture.com</u>

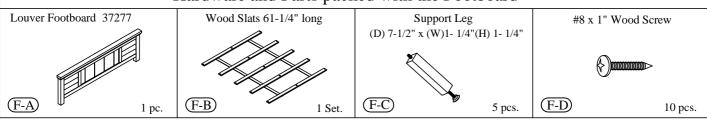
Warning:

- Be sure to check all packing material carefully for small parts, which may have come loose inside the carton during shipment.
- To prevent possible scratches and damage, this furniture **MUST BE ASSEMBLED BY TWO PEOPLE** on a soft surface such as a blanket or carpet.

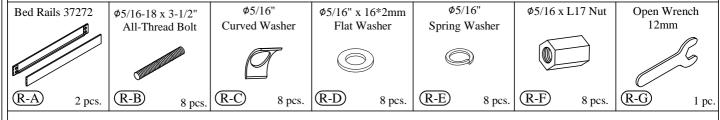
Hardware and Parts packed with the Headboard



Hardware and Parts packed with the Footboard



Hardware and Parts packed with the Bed Rail

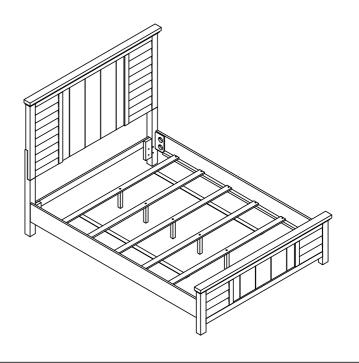


5/0 Queen Bed

37276 -- 4/6-5/0 Louver Headboard

37277 -- 5/0 Louver Footboard

37272 -- 5/0-6/6 Panel Bed Rails

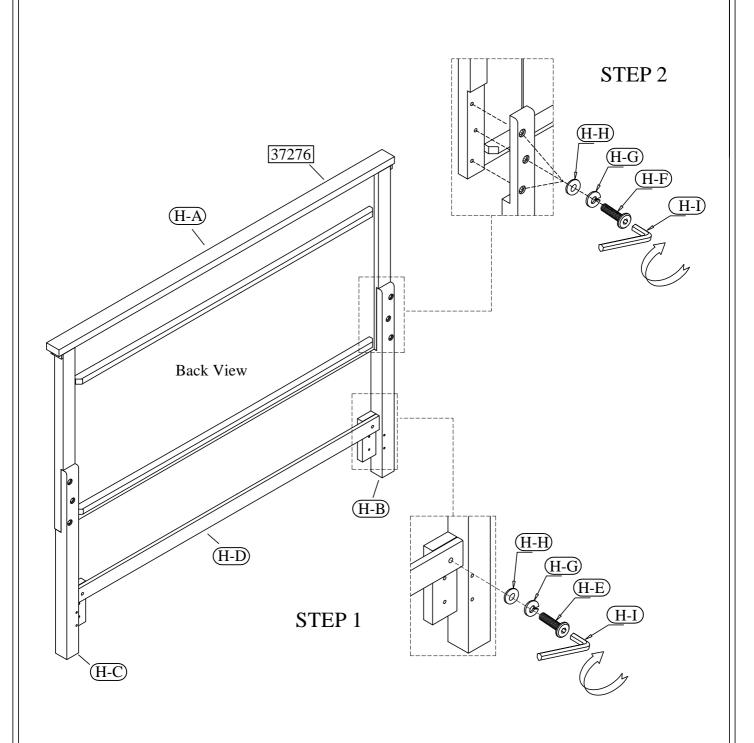


Cora Bedroom Assembly Instructions Page 2 of 5

Made in Viet Nam
Queen Louver Bed

email: <u>info@riverside-furniture.com</u>

<u>5/0 Queen Bed</u> <u>37276 -- 4/6-5/0 Louver Headboard</u>



email: <u>info@riverside-furniture.com</u>

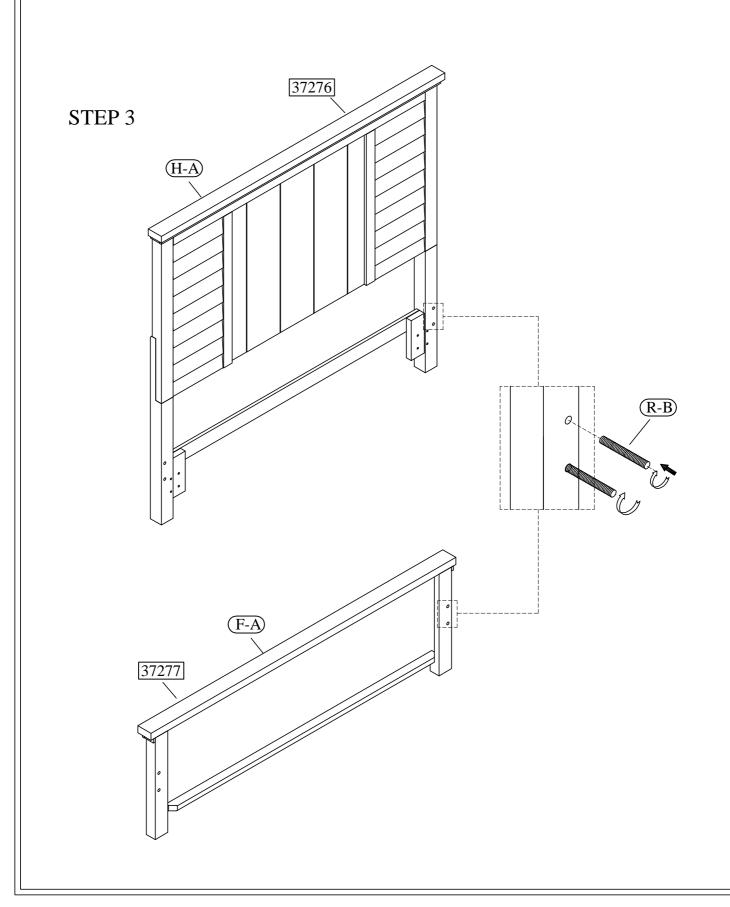
Cora Bedroom Assembly Instructions Page 3 of 5

Made in Viet Nam
Queen Louver Bed

5/0 Queen Bed

37276 -- 4/6-5/0 Louver Headboard

37277 -- 5/0 Louver Footboard

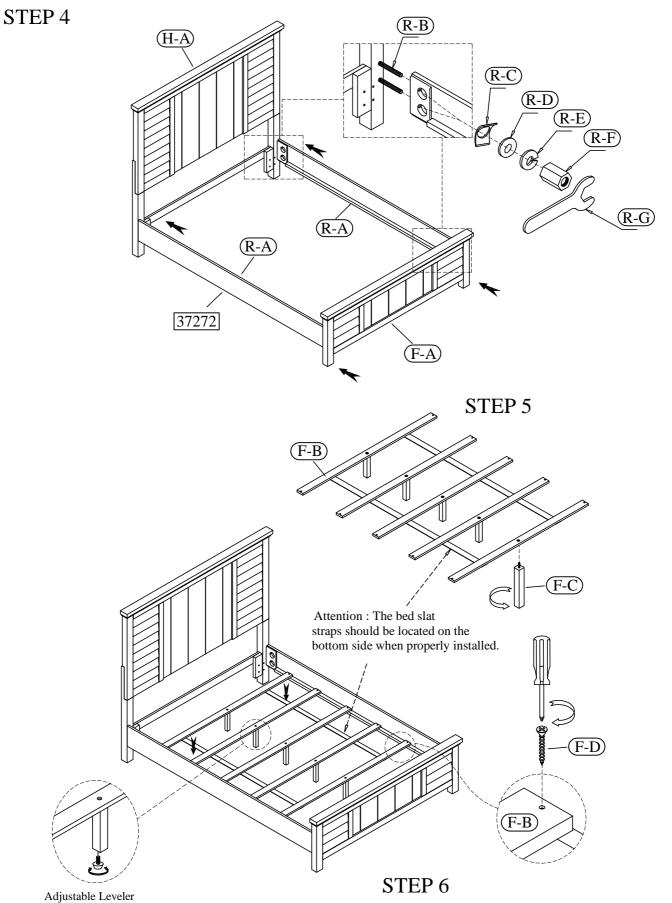


email: <u>info@riverside-furniture.com</u>

Cora Bedroom Assembly Instructions

Page 4 of 5

Made in Viet Nam Queen Louver Bed





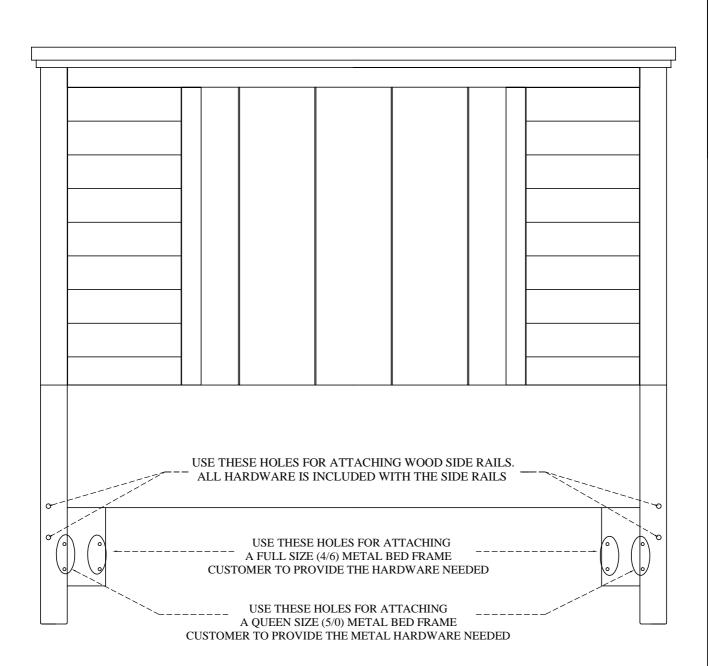
Cora Bedroom Assembly Instructions Page 5 of 5

Made in Viet Nam

Oueen Louver Bed

email: <u>info@riverside-furniture.com</u>

<u>5/0 Queen Bed</u> 37276 -- 4/6-5/0 Louver Headboard



4/6 & 5/0 Bed THE HEADBOARD MAY BE USED ALONE WITH A QUEEN OR FULL SIZE METAL BED FRAME.